TI-P505-01-US Issue 1



UTM20 Series Ultrasonic Transit-time Flowmeters

Description

The Spirax Sarco UTM20 ultrasonic transit time flowmeter measures volumetric flow and heating/cooling energy rates in clean liquids as well as those with small amounts of suspended solids or aeration, such as surface water or raw sewage.

UTM20 flow and energy meters clamp onto the outside of pipes and do not make contact with the liquid inside the pipe.



Benefits

By clamping onto the outside of pipes, the meters have inherent advantages over other flow meter technologies, including:

- Reduced installation time and cost
- Non-invasive, non-contact measurement
- Continued operation during installation no need to shut down the process
- No pressure head loss
- No moving parts to maintain or replace

Features

- Large, bi-directional flow measuring range
- Data log up to 8 records
- Modbus® RTU or BACnet® MS/TP over EIA-485; Modbus TCP/IP: BACnet/IP
- Configure and troubleshoot over USB with SoloCUE software
- Reynolds number, ultrasonic speed and temperature compensation
- Large, easy-to-read graphical display
- Rugged, aluminum enclosure for a long service life in harsh environments

Applications

The UTM20 meter is available in a variety of configurations that permit the user to select a meter with features suitable to meet particular application requirements.

The UTM20 meter is available in two versions:

- A volumetric flow meter for water, sewage, cooling water, water-glycol mixtures, alcohols and chemicals.
- A heating/cooling energy flow meter used in conjunction with dual clamp-on RTDs for temperature measurement; ideal for hydronic process and HVAC applications.

OperationTransit time flow meters measure the time difference between the travel time of an ultrasound wave going with the fluid flow and against the fluid flow. The time difference is used to calculate the velocity of the fluid traveling in a closed-pipe system. The transducers used in transit time measurements operate alternately as transmitters and receivers. Transit time measurements are bi-directional and are most effective for fluids that have low concentrations of suspended solids and are sonically conductive.



An ultrasonic meter equipped with heat flow capabilities measures the rate and quantity of heat delivered or removed from devices such as heat exchangers. By measuring the volumetric flow rate of the heat exchanger liquid, the temperature at the inlet pipe and the temperature at the outlet pipe, the energy usage can be calculated.

Technical specifications

System

•			
Liquid Types	Most clean liquids or liquids containing small amounts of suspended solids or gas bubbles		
	Medium and Large Pipes (RZ, NZ, WZ, HZ, LZ, YZ, JZ, KZ)	± 0 5% ± 0 0 049 ft/s (0 015 m/s)	
Flow Accuracy	Small Pipes (CA-CT, UZ)	1 in (25 mm) and larger = $\pm 1\% \pm 0.03$ ft/s (0.009 m/s) 3/4 in (20 mm) and smaller = $\pm 1\%$ of full scale	
Repeatability	0 2% above 1 5 ft/s		
Valacitu	Medium and Large Pipes	Up to 40 ft/s, depending on pipe and fluid	
Velocity	Small Pipes	Up to 20 ft/s, depending on pipe and fluid	
Straight Run Requirements	10 diameters upstream, 5 diameters downstream from single elbow		
Certification and Compliance	General Safety (all models): cCSAus, CE, Pollution Degree 2, CE compliance to Low Voltage Directive, 2014/35/EU U.S./Canada Hazardous Location transmitter and transducers: Transmitter and transducers (certification option B): cCSAus Class I Division 2 Groups ABCD T4 Volumetric Flow Meter Only (not available for Energy Meter) Requires flexible conduit Not available with UZ, HZ or JZ and KZ (Easy Rail) transducers, Auxiliary Dry Contact card Transmitter (certification option R): cCSAus Class I Division 2 Groups ABCD T4; cCSAus Ex ec ic nC IIC T4 Gc; Ex tc IIIB T100° C Dc; Class I, Zone 2, AEx ec ic nC IIC T4 Gc; Zone 22, AEx tc IIIB T100° C Dc; Class II, Division 2, Groups FG; Class III Not available with Auxiliary Dry Contact card Transducers LZ, NZ, RZ, WZ and YZ (certification option R): cCSAus Ex ec IIC T6 Gc; Ex tc IIIB T60° C Dc; Class I, Zone 2, AEx ec IIC T6 Gc; Zone 22, AEx tc IIIB T60° C Dc; Class II, Division 2, Groups FG; Class III Requires flexible conduit Not available with CA-CT, UZ, HZ or JZ and KZ (Easy Rail) transducers		

Technical specifications (continued)

Transmitter

Power Options 24 Vdc/AC 928 Vdc @ 8 W max or 2026 AC 4763 Hz @ 0.5 A max , 2 Amp slow-blow field replaceable Mains AC 85264 Vac 4763 Hz @ 24VA max 1 Amp slow-blow fuse, manually field replaceable Over-Voltage Rating Category II (CAT II)		
Over-Voltage Rating Category II (CAT II)	ıse, not	
Display Display with keypad or no display/keypad	eable	
Keypad		
Display Alumination Display Display Alumination Display Display Display Display Alumination Display Disp		
Display Display Display Display Dolycarbonate window		
NEMA Type 4X, IP67		
Aluminum construction; painted; wall, panel or pipe mounting; stainless steel fasteners and mounting hat EPDM gasket Conduit Holes (4) 1/2 in NPT, M20 × 1 5 or 1/2 BSPP; cable glands available for NPT and M20 Pollution Degree 2 Altitude Restriction Up to 2000 m (6561 ft) Ambient Temperature Range -4140°F (-2060°C) Storage Temperature -40176°F (-4080°C) Humidity 085%, non-condensing Configuration Via optional keypad or SoloCUE configuration software; SoloCUE available on DVD or download Velocity feet/second, meters/second US Gallons, Million Gallons, Imperial Gallons, Million Imperial Gallons, Acre-Feet Hectoliters, Cubic Meters, Cubic Feet, Oil Barrels (42 gallons), Fluid Barrels (31 5 Imperial Fluid Barrels (36 imperial gallons), Pounds (Kilograms) and custom units Hour, Gallons/Second, Liters/Minute, Cubic Feet/Minute, Cubic Feet/		
EPDM gasket Conduit Holes (4) 1/2 in NPT, M20 × 1 5 or 1/2 BSPP; cable glands available for NPT and M20		
Pollution Degree 2	dware;	
Altitude Restriction Up to 2000 m (6561 ft) Ambient		
Ambient Temperature Range		
Temperature Range		
Storage Temperature Range Humidity 085%, non-condensing Via optional keypad or SoloCUE configuration software; SoloCUE available on DVD or download Velocity feet/second, meters/second Volumetric total US Gallons, Million Gallons, Imperial Gallons, Million Imperial Gallons, Acre-Feet Hectoliters, Cubic Meters, Cubic Feet, Oil Barrels (42 gallons), Fluid Barrels (31 5 Imperial Fluid Barrels (36 imperial gallons), Pounds (Kilograms) and custom units Acre Feet/Day, Liters/Second, Liters/Minute, Liters/Hour, Cubic Meters/Second, Ometers/Minute, Cubic Hour, Gallons/Second, Imperial Gallons/Hour, Million Gallons/Day, Imperial Gallons/Hour, Million Gallons/Day, Imperial Gallons/Hour, Million Gallons/Pour, Million Imperial Gallons/Hour, Million Gallons/Pour, Million Imperial Gallons/Hour, Million Gallons/Hour, Million Imperial Gallons/Hour, Millions Btu, Kilocalories, Mega calories, Kilowatt-hour, Megawatt hour, Kilojoules, Mega joules, Ton-hour (Refrigeration) Heat/cooling rate Btu/hour, Thousand Btu/hour, Millions Btu/hour, Ton (Refrigeration), Watts, Kilowatt-hour, Millions Btu/hour, Ton (Refrigeration)		
Via optional keypad or SoloCUE configuration software; SoloCUE available on DVD or download Velocity feet/second, meters/second US Gallons, Million Gallons, Imperial Gallons, Million Imperial Gallons, Acre-Feet Hectoliters, Cubic Meters, Cubic Feet, Oil Barrels (42 gallons), Fluid Barrels (31 5 Imperial Fluid Barrels (36 imperial gallons), Pounds (Kilograms) and custom units Acre Feet/Day, Liters/Second, Liters/Minute, Liters/Hour, Cubic Meters/Second, Office Meters/Minute, Cubic Feet/Minute, Cubic Hour, Gallons/Second, Gallons/Minute, Gallons/Hour, Million Gallons/Day, Imperial Gallons/Second, Imperial Gallons/Minute, Imperial Gallons/Hour, Million Imperial Day, Oil Barrels/Day, Fluid Barrels/Day, Imperial Fluid Barrels/Day and custom units (energy meters) British Thermal Unit (Btu), Thousand Btu, Millions Btu, Kilocalories, Mega calories (Kilowatt-hour, Megawatt hour, Kilojoules, Mega joules, Ton-hour (Refrigeration)) Heat/cooling rate Btu/hour, Thousand Btu/hour, Millions Btu/hour, Ton (Refrigeration), Watts, Kilowatts, K		
Velocity feet/second, meters/second US Gallons, Million Gallons, Imperial Gallons, Million Imperial Gallons, Acre-Feet Hectoliters, Cubic Meters, Cubic Feet, Oil Barrels (42 gallons), Fluid Barrels (31 5 Imperial Fluid Barrels (36 imperial gallons), Pounds (Kilograms) and custom units Acre Feet/Day, Liters/Second, Liters/Minute, Liters/Hour, Cubic Meters/Second, Ometers/Minute, Cubic Meters/Hour, Cubic Feet/Minute, Cubic Feet/Minute, Cubic Hour, Gallons/Second, Gallons/Minute, Gallons/Hour, Million Gallons/Day, Imperial Gallons/Second, Imperial Gallons/Minute, Imperial Gallons/Hour, Million Imperial Day, Oil Barrels/Day, Fluid Barrels/Day, Imperial Fluid Barrels/Day and custom under the property of the pro		
Units (Field-Selectable) Flow rate US Gallons, Million Gallons, Imperial Gallons, Million Imperial Gallons, Acre-Feet Hectoliters, Cubic Meters, Cubic Feet, Oil Barrels (42 gallons), Fluid Barrels (31 5 Imperial Fluid Barrels (36 imperial gallons), Pounds (Kilograms) and custom units Acre Feet/Day, Liters/Second, Liters/Minute, Liters/Hour, Cubic Meters/Second, Oil Meters/Minute, Cubic Meters/Minute, Cubic Feet/Minute, Cubic Feet/Minute, Cubic Feet/Minute, Cubic Hour, Gallons/Second, Gallons/Minute, Imperial Gallons/Hour, Million Imperial Day, Oil Barrels/Day, Fluid Barrels/Day, Imperial Fluid Barrels/Day and custom units Energy total (energy meters) British Thermal Unit (Btu), Thousand Btu, Millions Btu, Kilocalories, Mega calories, Kilowatt-hour, Megawatt hour, Kilojoules, Mega joules, Ton-hour (Refrigeration) Btu/hour, Thousand Btu/hour, Millions Btu/hour, Ton (Refrigeration), Watts, Kilowatts, Kilowat	Via optional keypad or SoloCUE configuration software; SoloCUE available on DVD or download	
Volumetric total Hectoliters, Cubic Meters, Cubic Feet, Oil Barrels (42 gallons), Fluid Barrels (31 5 Imperial Fluid Barrels (36 imperial gallons), Pounds (Kilograms) and custom units Acre Feet/Day, Liters/Second, Liters/Minute, Liters/Hour, Cubic Meters/Second, Competers/Minute, Cubic Meters/Hour, Cubic Feet/Minute, Cubic Feet/Minute, Cubic Feet/Minute, Cubic Hour, Gallons/Second, Gallons/Minute, Gallons/Hour, Million Gallons/Day, Imperial Gallons/Second, Imperial Gallons/Minute, Imperial Gallons/Hour, Million Imperial Day, Oil Barrels/Day, Fluid Barrels/Day, Imperial Fluid Barrels/Day and custom under the foliation of the f		
Units (Field- Selectable) Flow rate Meters/Minute, Cubic Meters/Hour, Cubic Feet/Minute, Cubic Feet/Minute		
Energy total (energy meters) British Thermal Unit (Btu), Thousand Btu, Millions Btu, Kilocalories, Mega calories (Kilowatt-hour, Megawatt hour, Kilojoules, Mega joules, Ton-hour (Refrigeration) Heat/cooling rate Btu/hour, Thousand Btu/hour, Millions Btu/hour, Ton (Refrigeration), Watts, Kilowatt-hour, Millions Btu/hour, Millions Btu/hour, Ton (Refrigeration), Watts, Kilowatt-hour, Millions Btu/hour,	Feet/ al Gallons/	
	i,	
(energy meters) Megawatts, Kilojoules/hour, Mega joules/hour, Kilocalories/hour, Mega calories/h		
Temperature (energy meters) Farenheit, Celcius, Kelvin		

Technical specifications (continued)

Transmitter

		Flow Meter	Energy Meter	
	0/420 mA output	One 16-bit, isolated, max 800 Ohms, internal or external power	Two 16-bit, isolated, max 800 Ohms, internal or external power	
	Digital input	One 530 Vdc, isolated, externally or internally sourced, reset totalizer or alarm out		
		Two selectable pulse, alarm, flow direction, sink isolated open collector, 530 Vdc, max 50 mA externally or internally sourced, leakage current 1uA max	Three selectable pulse, frequency, alarm, flow direction, isolated open collector, 530 Vdc, externally or internally sourced, leakage current 1uA max	
Inputs and Outputs	Digital output	Frequency output: 50% duty cycle, 6310k F	dz maximum frequency	
		Pulse (totalizer) output: 5 kHz max output, open collector, pulse width 5500 ms programmable		
		Optional: Two dry contact output for alarm or flow direction 30 Vdc max , 5A max (Ethernet not available with this option)		
	RTD (energy only)	None	Two 2-wire, 3-wire or 4-wire Pt100/Pt1000 RTD 12-bit inputs; Range of -40200°C; Clamp-on resistor kits available	
	Programming	USB 2 0 mini B connector for connection to a device with SoloCUE configuration software		
Ports	EIA-485	Modbus RTU command set or BACnet MS/TP; Baud rates 9600, 14400,19200, 38400, 57600, 76800, 115k; terminating resistor selectable		
	Ethernet	Optional 10/100 Base T RJ45, communication via Modbus TCP/IP or BACnet/IP		
	Number of points	Up to 8 parameters per record Selectable 1 second to 1 day Transfer logs via memory card		
Data Logging	Real Time Clock	Backed up with a super capacitor, minimum of 32 days of data retention without power; Requires no servicing		
	MicroSD card slot	t 8 GB card, included with transmitter		
Alarms	Records 150 previou	Records 150 previous alarms, warnings or errors		
Languages	English, French, Ger	English, French, German, Italian, Spanish		
Security	Four levels: Read-only, Operator, Service and Admin; 6-digit passcode number; selectable auto logout			

Technical specifications (continued)

Transducers

Model	Construction	Cable Length Max.	Pipe/Tubing Sizes ¹	Flow Rate Max. GPM (LPM)	Pipe/ Tubing Materials
CA-CT ⁵ fixed small pipe	CPVC, Ultem®, Nylon cord grip, PVC cable jacket; -40194°F	100 ft	0 52 in	190	
UZ adjustable small pipe	CPVC, Ultem, and anodized aluminum track system; Nickel-plated brass connector with Teflon insulation; PVC cable jacket, -40194°F (-4090°C)	100 ft (30 m)	0 52 in (1250 mm)	190 (720)	
NZ (IP67) standard pipe	PVC, Ultem®, Nylon cord grip, PVC cable jacket; -40194°F (-4090°C)	300 ft (90 m)	2 512 in (DN65DN300)	4000 (15,000)	
RZ (IP54) standard pipe	PBT glass filled, Ultem®, Nylon cord grip; PVC cable jacket; -40250°F (-40121°C)	300 ft (90 m)	2 512 in (DN65DN300)	4000 (15,000)	
JZ, KZ (IP54) standard pipe, integrated rail	PBT glass filled, Ultem, Nylon cord grip; PVC cable jacket; -40250°F (-40121°C)	300 ft (90 m)	2 56 in (DN65DN150) 2 512 in (DN65DN300)	4000 (15,000)	See ²
WZ (IP68) standard pipe, submersible	CPVC, Ultem, Nylon cord grip; Polyethylene cable jacket; -40194°F (-4090°C)	300 ft (90 m)	2 512 in (DN65DN300)	4000 (15,000)	
HZ high temperature	PTFE, Vespel, Nickel-plated brass cord grip; FEP cable jacket; -40 350°F (-40176°C)	300 ft (90 m)	2 512 in (DN65DN300)	4000 (15,000)	
LZ (IP67) large pipe	CPVC, Ultem, Nylon cord grip PVC cable jacket; -40194°F (-4090°C)	300 ft (90 m)	848 in (DN200DN1200)	33,000 (125,000)	
YZ (IP68) large pipe, submersible	CPVC, Ultem, Nylon cord grip; Polyethylene cable jacket; -40194°F (-4090°C)	300 ft (90 m)	848 in (DN200DN1200)	33,000 (125,000)	

- 1 Recommendations based on unlined, new pipes with water Recommended pipe or tubing sizes vary with pipe conditions and fluid
- PVC, CPVC, HDPE, PTFE, PDVF, stainless steel, ductile iron, aluminum, brass naval, carbon steel copper
- Large pipe transducers are recommended for 8...12 in pipes if normal velocity is expected to be greater than 12 ft/s (3 6 m/s)
- Consult factory for larger pipe sizes
- ⁵ Not for metric pipes

RTD Kits

Part Number	Description	Installation	RTD Type	Construction	Temperature Range
76290	RTD pair; 15 ft (4 5 m) cable	Pipe clamp,	Pt 1000, Class A	Aluminum body,	
76291	RTD pair; 50 ft (15 m) cable	surface mount,	± (0.15 + 0 002* t)	silicone cable	-58356°F (-50180°C)
76292	RTD pair; 100 ft (30 m) cable	IP54	with t as temperature °C	jacket	(33 3)

SoloCUE Flow Device Manager Software

The flow meter may be programmed through the keypad or with SoloCUE software If the meter is ordered without a display/ keypad, the flow meter must be programmed with SoloCUE software. The software is used to configure, calibrate and communicate with UTM20 meters with English, French, German, Italian and Spanish menus Additionally, it has numerous troubleshooting tools to make diagnosing and correcting installation problems easier

SoloCUE	Used to configure, calibrate and troubleshoot flow meters and control valves; Software is compatible with Windows 7, 8, 10	
USB Cable	RC820648	USB 2 0 mini B connector to A connector, shielded

How to order the UTM20 Ultrasonic Transit-time Flowmeter

Category	Description	
Dana Mada	Velocity Meter	
Base Mode	Energy Meter	
	General Safety. cCSAus, CE	
Approvals	Hazardous Location Class I, Division 2 (Certification available for Velocity Meter only)	
	110/220 VAC I	
Electrical Power	24 VDC/AC	
Display	Display and Keypad	
	½" NPT Threads, Poly cable glands	
	½" NPT Threads, Nickel Plate Brass cable glands	
	½" NPT Threads, no cable glands	
Cable Connection Hardware	M2O Threads, no cable glands	
	½" BSPP Threads, no cable glands	
	M2O Threads, Poly cable glands	
	M2O Threads, Nickel Plated Brass cable glands	
	Standard Output: Modbus RTU or BACnet MS/TP (field selectable)	
	Standard Output plus 10/100 Base-T RJ45 Modbus TCP/IP	
Digital Communications	Standard Output plus 10/100 Base-T RJ45 Ethernet/IP	
	Standard Output plus 10/100 Base-T RJ45 BACnet/IP	
	Standard Output elus Aux Outeut 1	
Inits of Measure:	Volumetric Units: Gallons/gallons per minute (field selectable)	
otalizer/Rate	Energy Units: Thousand BTU/BTU per hour (field selectable)	
	Factory Calibrated	
Testing and Tagging	Factory Calibrated/Stainless Steel Tag	

Suffix Codes
UTM20-S
UTM20-E
G
В
R
В
S
S
Т
N
Α
В
С
D
S
Т
U
V
9
G
С
F
S

Example:	UTM20-S-G-R-S-N-S-G-F

Notes:

1. Two dry contact pulse outputs 30 Vdc max, 5A max, 16 Hz max (No Ethernet or HART)

How to order the UTT20 Ultrasonic Transit-time Transducers

Category	Description	Suffix Codes
Base Model	Transducer Set	UTT20
A	General Safety. cCSAus, CE	G
Approvals	Hazardous Location Class I, Division 2 (Certification available for Veloci~ Unit onl;i:I 1	В
	1⁄₂" ANSI Pipe -40 to 194°F ⁵	CA
	3/4" ANSI Pipe -40 to 194°F ⁵	СВ
	1" ANSI Pipe -40 to 194°F ⁵	cc
	11/4" ANSI Pipe -40 to 194°F ⁵	CD
	1-½" ANSI Pipe -40 to 194°F ⁵	CE
	2" ANSI Pipe -40 to 194°F ⁵	CF
	1/2" Copper Tube -40 to 194°F ⁵	CG
	3/4" Copper Tube -40 to 194°F 5	СН
	1" Copper Tube -40 to 194°F ⁵	СТ
	11/4" Copper Tube -40 to 194°F 5	Cl
	1-½" Copper Tube -40 to 194°F ⁵	СК
	2" Copper Tube -40 to 194°F ⁵	CL
Transducer Type	1/2" Stainless Steel Tube -40 to 194°F ⁵	СМ
	3/4" Stainless Steel Tube -40 to 194°F 5	CN
	1" Stainless Steel Tube -40 to 194°F ⁵	СР
	11/4" Stainless Steel Tube -40 to 194°F ⁵	CQ
	1-½" Stainless Steel Tube -40 to 194°F ⁵	CR
	2" Stainless Steel Tube -40 to 194°F 5	cs
	Small pipe (1/2" to 2"), universal adjustable with track (conduit not available) -40 to 194°F	UZ
	2½" and larger -40 to 194°F, NEMA 6 (IP67)	NZ
	2½" and larger -40 to 250°F, NEMA 3 (IP54)	RZ
	2½" and larger, submersible -40 to 194°F, NEMA 6P (IP68)	WZ
	2½" to 6" with Easy Rail (not available with conduit) -40 to 250°F, NEMA 3 (IP54)	JZ
	2½" to 12" with Easy Rail (not available with conduit) -40 to 250°F, NEMA 3 (IP54)	KZ
	2½" and larger, high temperature -40 to 350°F	HZ
	8 inch and larger -40 to 194°F, NEMA 6 (IP67) 4	LZ
	8 Inch and lar!ler, Submersible -40 to 194°F1 NEMA 6P (IP68) ⁴	YZ

How to order the UTT20 Ultrasonic Transit-time Transducers (continued)

Category	Description	Suffix Codes
	15 feet	AC
	30 feet	AF
	50 feet	AK
	75 feet	AR
	100 feet	BW
	150 feet	вк
	200 feet	DW
Cable Length	250 feet	DK
	300 feet	EW
	350 feet ²	EK
	400 feet ²	FW
	450 feet ²	FK
	500 feet ²	GW
	550 feet ²	GK
	600 feet ²	HW
	None	ww
	5 feet	AA
	15 feet	AC
	30 feet	AF
	50 feet	AK
Conduit Length ³	75 feet	AR
	100 feet	вw
	150 feet	вк
	200 feet	DW
	250 feet	DK
	300 feet	EW

Example:	UTT20-G-NZ-AK-WW
Example.	UIIZU-G-NZ-AK-WW

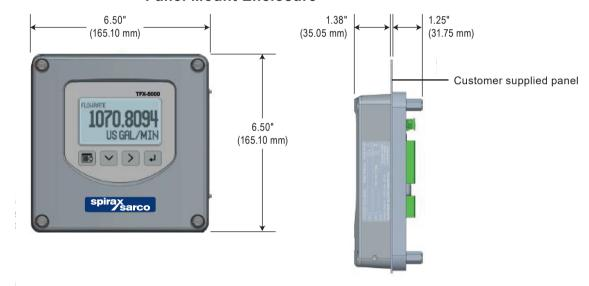
Notes:

- 1. Requires conduit
- ^{2.} Large pipe (LZ, YZ Transducers) only
- For hazardous locations, conduit is required and must be the same length as the cable. For general area, conduit length is less than or equal to cable length.
- 4. Large pipe transducers are recommended for 8 to 12" pipes if normal velocity is expected to be greater than 12 ft/s.
- 5. Not suitable for metric pipes.

Remote System Enclosure

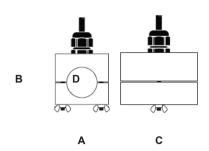


Panel Mount Enclosure



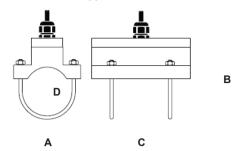
Consult factory for part number selection

Fixed Small PipePipes and Tubing 1/2 . . . 2" (Not for metric pipes.)



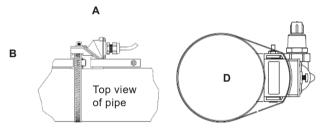
Fixed Small Pipe U-Bolt Connect ions CF, CL

ANSI/ON and Copper 2" Models /Not for metric pipes.)

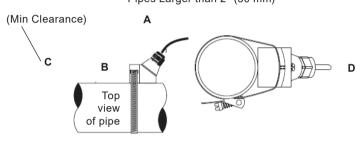


RZ

Pipes Larger than 2" (SO mm)

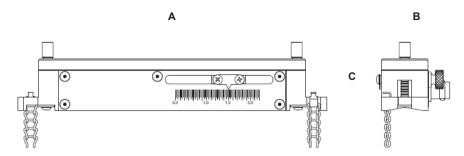


NZ, WZ, HZ, LZ, YZ Pipes Larger than 2" (50 mm)

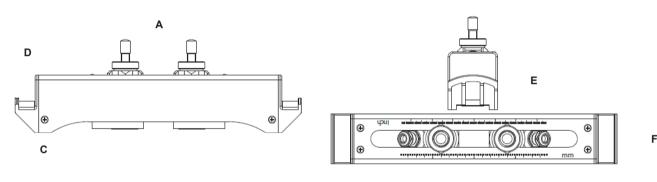


	RZ	NZ,WZ	HZ	LZ, YZ
A	3.75"	2.95"	2.95"	3.40"
	(95 mm)	(74.9 mm)	(74.9 mm)	(86.4 mm)
В	2.35"	2.75"	2.75"	2.94"
	(60 mm)	(69.8 mm)	(69.8 mm)	(74.7 mm)
С	-	3.00" (76.2 mm)	3.00" (76.2 mm)	3.20" (8 1.3 mm)
D	2.19"	1.70"	1 .71"	2.50"
	(56 mm)	(43.2 mm)	(43.4 mm)	(63.5 mm)

UZ Adjustable Small Pipe



Easy Rail (JZ, KZ)



В

	UZ	JZ	KZ
A	7" (178 mm)	13.62" (345.95 mm)	19.92" (505.97 mm)
В	1.6" (42 mm)	11.73" (297.94 mm)	18.03" (457.96 mm)
С	1.5" (39 mm)	0.75" (19.05 mm)	0.75" (19.05 mm)
D	-	0.79" (20.06 mm)	0.79" (20.06 mm)
E	-	2.76" (70.10 mm)	2.76" (70.10 mm)
F	-	2.36" (59.94 mm)	2.36" (59.94 mm)